Ornamental Fence Hardware and Components

Latches Caps Finials Brackets Accessories



Phone: (813) 988-2628 • Fax: (866) 988-3465 • Email: info@nationwideindustries.com

CornerStone® Self-Closing Nylon Hinges





Pictured Left: CornerStone[®] Self-Closing Adjustable Hinge. CH200F-BK (Black). Fits Square Profiles.

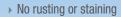
IFFTIM

Warranty

For Aluminum and Steel Gates

The durability of glass-filled nylon along with high quality manufacturing and design, make the Cornerstone[®] an ideal choice when you are searching for a very strong, easy-to-install and cost-effective self-closing hinge. With a variety of options available, you will be assured that you have the right hardware for the right application.

- Heavy Duty Commercial Grade
- Glass-filled nylon construction for superior strength, durability and low maintenance



Available in Black or White

You Choose the Screws

> Self-drilling stainless screws for applications in aluminium

or

> Self-drilling zinc plated steel screws screws for applications in steel



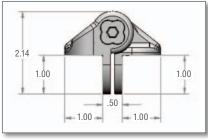
Easy Tension Adjustment

 Just push down and turn. A one-step process that is quick and avoids stripping. Allen wrench included.

* Cornerstone° springs tested to 1 million weighted cycles on a 6' x 4' privacy gate Patented

CornerStone® Series Self-Closing Nylon Hinges CornerStone® Non Adjustable Hinge





Patented

CH100N-SD-BK Black w/stainless steel self-drilling screws included CH100N-SD-WH White w/stainless steel self-drilling screws included CH100N-ZD-BK Black w/zinc plated steel self-drilling screws included CH100N-ZD-WH White w/zinc plated steel self-drilling screws included

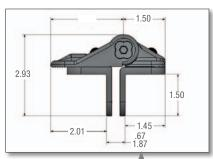
- ▶ Post and Gate flanges: 1"(W) x 1"(D)
- Produced with durable glass-filled nylon
- > 1/4" Allen wrench included for tension adjustment



> 20 pair per case @19lbs

CornerStone® Square Post Fully Adjustable Hinge





Patented

Double dimensions indicate range of adjustability

CH200F-SD-BK Black w/stainless steel self-drilling screws included CH200F-SD-WH White w/stainless steel self-drilling screws included CH200F-ZD-BK Black w/zinc plated steel self-drilling screws included CH200F-ZD-WH White w/zinc plated steel self-drilling screws included

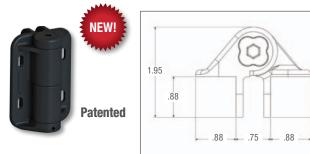
- Horizontally adjustable up to 1 1/4"
- ▶ Vertically adjustable up to 1/2"
- Fits both right and left hand applications
- Includes stainless steel or steel self-drilling screws
- ▶ 1/4" Allen wrench included for tension adjustment
- > 20 pair per case @40lbs



NATIONWIDE

INDUSTRIES

CornerStone[®] MINI Vertically Adjustable Hinge



Designed with smaller look for slightly lighter gates

CH090-SD-BK Black w/stainless steel self-drilling screws included CH090-SD-WH White w/stainless steel self-drilling screws included CH090-ZD-BK Black w/zinc plated steel self-drilling screws included CH090-ZD-WH White w/zinc plated steel self-drilling screws included

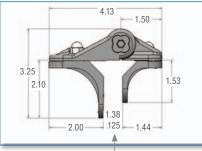
CH090-NS-BK Black no screws included CH090-NS-WH White no screws included

Slotted for vertical adjustability

- Designed for 60lb gates
- ▶ 1/4" Allen wrench included for tension adjustment
- > 20 pair per case @18lbs

CornerStone[®] Round Post Fully Adjustable Hinge for **Chain Link Gates**





CH200FR-BK Black

- Shims included to fit hinge to different gate and post sizes
- Horizontally adjustable up to 1 1/4"
- Vertically adjustable up to 1/2"
- Fits both right and left hand applications
- Includes steel self-drilling screws
- ▶ 1/4" Allen wrench included for tension adjustment
- > 20 pair per case @ 40lbs

Double dimensions indicate range of adjustability

.88

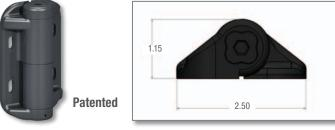
Point-Load

Tested to

900 lbs per pair!

Gate Frame Sizes	Fence Post Sizes
1 3/8"	1 7/8" / 2"
1 5/8"	2 3/8"
2	2 5/8"
)	2 7/8"

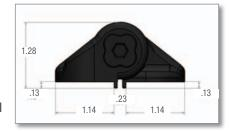
CornerStone® Vertically Adjustable Hinge



CH101V-SD-BK Black w/stainless steel self-drilling screws included CH101V-SD-WH White w/stainless steel self-drilling screws included (White is Special Order)

- Slotted for vertical adjustability
- > 1/4" Allen wrench included for tension adjustment
- > 20 pair per case @19lbs





(White is Special Order)

CH102V-SD-BK Black w/stainless steel self-drilling screws included CH102V-SD-WH White w/stainless steel self-drilling screws included

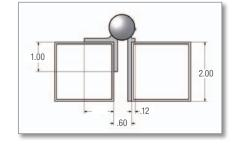
- Slotted for vertical adjustability
- Includes tabs for alignment
- ▶ 1/4" Allen wrench included for tension adjustment
- ▶ 20 pair per case @19lbs



As seen in World Fence News



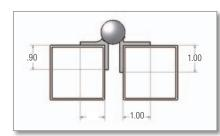
Tubing Size Chart



NW093-26 Black NW093-36 Bronze NW093-56 White

- Post flange: 1/8"(W) x 2"(D)
- Gate flange: 1"(W) x 1"(D)
- Tension adjustment wrench and barrel caps included
- ▶ 50 each per case @ 25lbs





NW093A-2S-26 Black

NW093A-2S-36 Bronze

NW093A-2S-56 White

stainless steel screws

and instructions

25 pairs per case

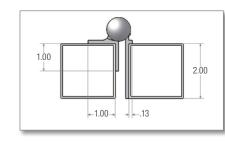
Pairs come with self-drilling

NW093A-26 Black NW093A-36 Bronze NW093A-56 White

- Both flanges: 1"(W) x 1"(D)
- Tension adjustment wrench and barrel caps included
- ▶ 50 each per case @ 25lbs

5" Self-Closing Aluminum Hinge





Also includes shim for wall-mount applications

NW093J-2S-26 Black

NW093J-2S-36 Bronze NW093J-2S-56 White

Pairs come with self-drilling

stainless steel screws

and instructions

> 25 pairs per case

NW093J-26 Black NW093J-36 Bronze NW093J-56 White

- Post flange: 1/8"(W) x 2"(D)
- Gate flange: 1"(W) x 1"(D)
- Tension adjustment wrench and barrel caps included
- 50 each per case @ 32lbs

Post flange: 1 3/4"(W) x 5/16"(D) Gate flange: 1"(W) Adjustable spring tension

100 each per case @ 55lbs

(White is Special Order)

NW094-BK Black

NW094-BZ Bronze

NW094-WH White

5 3/4" Self-Closing Aluminum Hinge

Patented

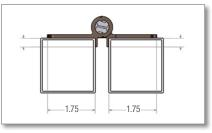


NW094-2S-BK Black Pair NW094-2S-BZ Bronze Pair NW094-2S-WH White Pair (White is Special Order)

.32

- Pairs come with self-drilling stainless steel screws and instructions
- ▶ 50 pairs per case

-1.00



NW094L-BK Black NW094L-BZ Bronze NW094L-WH White > Both flanges:

- 1 3/4"(W) x 5/16"(D)
- Adjustable spring tension
- ▶ 100 each per case @ 61lbs

NW094L-2S-BK Black Pair NW094L-2S-BZ Bronze Pair NW094L-2S-WH White Pair

- Pairs come with self-drilling stainless steel screws and instructions
- ▹ 50 pairs per case



Bronze now comes in 2 shades! BZ or (-36) is our standard dark bronze BZ2 is a lighter bronze Check for availability or minimum order quantity



4" Self-Closing Aluminum Hinge

Ornamental Fence Hinges

1.88

0)

1.29

ł

3.50

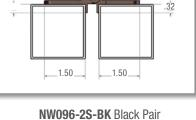
5 3/4" Self-Closing Aluminum Hinge

Patented

NW096-BK Black NW096-BZ Bronze NW096-WH White

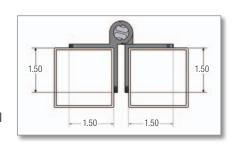
- Both flanges:
 1 1/2"(W) x 5/16"(D)
- Adjustable spring tension
- 100 each per case @ 55lbs





NW096-2S-BK Black Pair NW096-2S-BZ Bronze Pair NW096-2S-WH White Pair

- Pairs come with self-drilling stainless steel screws and instructions
- 50 pairs per case



NW095-2S-BK Black Pair

NW095-2S-BZ Bronze Pair

NW095-2S-WH White Pair

Pairs come with self-drilling

stainless steel screws

and instructions

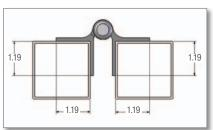
25 pairs per case

NW095-BK Black NW095-BZ Bronze NW095-WH White

- Both flanges:
 1 1/2"(W) x 1 1/2"(D)
- Adjustable spring tension
- ▶ 50 each per case @ 42lbs

4" Non Self-Closing Aluminum Hinge





- NW149-26 Black • Both flanges:
- 1 3/16"(W) x 1 3/16"(D)
- 100 each per case @ 39lbs
- NW149-2S-26 Black Pair Pairs come with self-drilling
- stainless steel screws and instructions
- ▶ 50 pairs per case

Horizontal Adjustable Self-Closing Stainless Steel Hinge



1.41

ŧ.

1.29



Strong Closing Power!

NW171SCP5-SSB Black NW171SCP5-SSBD* Black NW171SCP5-SSBZD* Bronze * D=Self-drilling screws

- Stainless steel, powder coated
- Easy tension adjustment
- Larger easy to hold pin
- Flanges: See above
- Allen wrench included
- > 12 pairs per case @ 29lbs

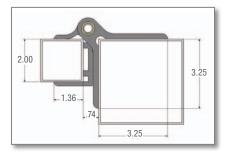


Bronze now comes in 2 shades! BZ or (-36) is our standard dark bronze BZ2 is a lighter bronze Check for availability or minimum order quantity



Ornamental Heavy Duty Gate Hinges





NW216-26 Black NW216-36 Bronze NW216-56 White

- Post flange: 5"(H) x 3 1/4"(W) x 3 1/4"(D)
- Gate flange: 2 3/8"(H) x 1 5/16"(W) x 2"(D)
- ▶ Gate flange will accommodate both 2" and 1" gate frame

Heavy Duty Non Self-Closing Aluminum Hinge

> 20 each per case @ 34lbs

Heavy Duty Block Hinge for Aluminum Gate



- ▶ 18 each per case @ 45lbs
- 1 50 1.50 1.50 2 25

NW6189

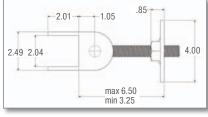
- Aluminum
- Beveled corners, designed to be welded
- Brass bushings and heavy duty stainless steel pin
- No grease required

Heavy Duty Steel Barrel Hinge





NW6218-BK Black



NEW!

- Horizontal adjustability
- Has an aluminum block for welding
- Acetal bushing
- Stainless steel hinge pin
- to gate, then assemble)
 - ▶ 12 each per case @ 40lbs

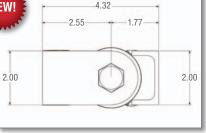
▶ Fits 2" size gate frame.

Zinc plated steel mounting plate.

Ships unassembled (weld block)

Large Heavy Duty Ball Bearing Hinge



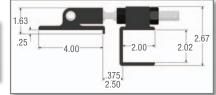


NW6229

- Zinc plated steel
- Sealed ball barrings No grease required
- ▶ 4" tall

- ▶ 6 each per case @ 62lbs
- Heavy Duty Estate Gate Hinge with Adjustability





NW6242-B-BK Black Bolt-on (bolts not included) NW6242-W-BK Black Weld-on (Special Order)

- Fits 2" gate frames and posts 4" or larger
- Aluminum and stainless steel construction
- Great strength, and horizontal adjustability
- ▶ 8 each per case @ 28lbs



NATIONWIDE

INDUSTRIES

All Lockable Latches can be Keyed Alike

When Ordering: Add KA to the end of the Part Number

Ornamental Fence Latches

Keystone Advantage® Series Patented Heavy Duty Design with Weather Resistant

Glass-Filled Nylon Construction

Latch Side

Re-keyable cylinder

Stainless steel striker bar with anti-pull through enlarged tip

Bottom thumb latch protected from rain and dirt

All Keystone® Latches are available in Nylon or Metal and in Black or White

Two-Sided Lockable Latch

KLADV-P2-BK Black (Nylon) KLADV-P2-WH White (Nylon) KLADV-P2ZD-BK Black (Zinc Plated Steel Screws) KLADV-P2ZD-WH White (Zinc Plated Steel Screws)

- Locking feature accessible from both sides
- Reversible for right-hand or left-hand use
- Glass-filled nylon housing
- Thumb release button on one side, gravity latch lever on opposite side
- Stainless steel screws included
- 20 each per case @ 23lbs

KLADV-M2-BK Black (Zinc diecast) KLADV-M2-WH White (Zinc diecast) KLADV-M2ZD-BK Black (Zinc Plated Steel Screws) KLADV-M2ZD-WH White (Zinc Plated Steel Screws)

- Same as KLADV-P2 but with zinc die cast housing
- on every Keystone® Latch > 20 each per case @ 48lbs

One-Sided Lockable Latch

KLADV-P1-BK Black (Nylon) KLADV-P1-WH White (Nylon) KLADV-P1ZD-WH White (Zinc Plated Steel Screws) KLADV-P1ZD-BK White (Zinc Plated Steel Screws)

- Same as KLADV-P2 above but with locking (gravity latch lever) on one side
- 20 each per case @ 17lbs

KLADV-M1-BK Black (Zinc diecast) **One-Sided Lockable Latch** KLADV-M1-WH White (Zinc diecast) KLADV-M1ZD-BK Black (Zinc Plated Steel Screws) KLADV-M1ZD-WH White (Zinc Plated Steel Screws) > 20 each per case @ 31lbs



Contact Customer Service at: info@nationwideindustries.com

OrnaMAG[™] Magnetic Gate Latch Patented **An Elegant Look That Will Compliment All Styles!**





21 lbs

All Keystone® Advantage 2-Sided Latches are packed with a durable Plastic Marking Template for installation.

Heavy Duty Striker Design

Ltd

LIFETIME

Warranty!

Button Side

MANTA-L-WH

12

Ornamental Fence Latches



All Lockable Latches can be Keyed Alike When Ordering: Add KA to the end of the Part Number

The Keystone[®] X-eXternal Mount Latch **Best Stainless Steel External Spindle Design** in the Industry Patented





Stainless steel external spindle

Thumb latch on bottom protects internal mechanism from rain and dirt

No need to drill spindle holes!

KLX-P2-BK Black (Nylon) KLX-P2-WH White (Nylon) KLX-P2ZD-BK Black (Zinc plated steel screws) KLX-P2ZD-WH White (Zinc plated steel screws)

- Marked in 1/2" increments for quick, easy and accurate fitting to post sizes 2"- 5"
- Flat design safely encloses spindle ends
- 20 each per case @ 22lbs

KLX-P1-BK Black (Nylon) KLX-P1-WH White (Nylon) KLX-P1ZD-BK Black (Zinc plated steel screws) KLX-P1ZD-WH White (Zinc plated steel screws)

- Features Latch only
- > 20 each per case @ 15lbs

Solid Brass Handle Latch

NW-GL01-BRL Black (housing)

- Accommodates up to 2" gate frame profile
- Pad-lockable keeper
- Reversible for right-hand or left-hand use
- Stainless steel screws included
- > 25 each per case @ 55lbs

Stainless Steel Gravity Latch

NW38204SSB Black NW38204SSW White NW38204SSM Mill NW38204-SS-BZ Bronze

- Pad-lockable on one side
- Stainless steel screws included
- ▶ 50 each per case @ 28lbs





Locking the button

side does not lock

the gravity latch side







NW276NE-26 Black NW276NE-56 White access and protection from water and debris Latch height is 19.5"

19.5" latch height meets pool access requirements when properly installed

- Horizontal and vertical adjustment up to 2"
- Reversible for right-hand or left-hand use
- Easy-grip release knob
- Key cylinder is at a 45° angle for easy access
- Extruded aluminum body with glass-filled nylon components
- Packaged in heavy-duty poly bag with stainless steel screws
- > 20 each per case @ 30lbs

The Protector[®] Jr.

Magnetic Pool Safety Latch

NW308-26 Black NW308-56 White

- Same as NW276NE but used for
- applications with taller fence profiles
- Total latch height is 10"
- > 20 each per case @ 23lbs

Pool Gate Kit for Aluminum Gates

Includes 1 Protector® Magnetic Pool Safety Latch NW276NE-26 (above) and 1 Pair of CH100N-SD-BK Hinges (page 1)

NW6153-BK Black

1 kit per case @ 3lbs



Round Post Adapter for Chain Link

NW6149-BK

- Shims included in adapter kit to fit different chain link gate and post sizes. See Tubing Size Chart on below.
- > 20 each per case @ 9lbs

Tubing Size Chart Gate Frame Sizes Fence Post Sizes 1 3/8" 1 7/8" / 2" 1 5/8" 2 3/8" 2 5/8" 2 7/8"











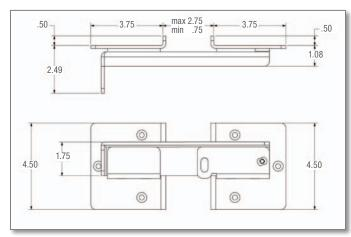
Ornamental Fence Latches

Flip Latch

Great for Dumpster Use!

NW6169 Black

- Commercial grade
- Pad-lockable
- Zinc plate steel with black powder coated finish
- Stainless steel through-bolts
- ▶ 10 per case @37lbs



NEW!

Fulcrum Latch

2 1/2" Post Size NW7060 NW7060-BK 6 each per case@ 22lbs

3" Post Size NW7061 NW7061-BK

6 each per case @ 24lbs

4" Post Size

NW7062

NW7062-BK 6 each per case @ 24lbs

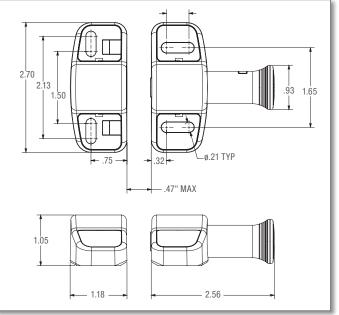
- Heavy Duty Latch for Large Single Swing Gates
- Fits 2" Gate Frames

Magnetic Side Pull SPL 100 Latch

SPL100-SD-BK

- Designed for small gates
- Stainless steel screws included
- Screws hidden by cover plates
- > 20 each per case @ 8lbs





Side Pull Latches Require a Gate Bumper

Stainless Steel Gate Bumper



NW6237-BK

- ▶ Slim line design
- 2-Sided attachment
- ▶ Use with our Side Pull Latch SPL 100

NEW!

- > Designed for smaller, lighter gates
- Stainless steel screws included
- ▶ 50 each per case @7lbs



Safety Pool Gate Latches

All Lockable Latches can be Keyed Alike

When Ordering: Add KA to the end of the Part Number



Ordering Information:

Number	Color	Description	Height	Qty/Case	Wgt
		· ·			
AQUA10-BK	Black	AquaLatch w/Std Keeper	10"	20	33lbs
AQUA10-WH	White	AquaLatch w/Std Keeper	10"	20	33lbs
AQUA10H-BK	Black	AquaLatch w/Handle/Keeper	10"	20	33lbs
AQUA10H-WH	White	AquaLatch w/Handle/Keeper	10"	20	33lbs
AQUA20-BK	Black	AquaLatch w/Std Keeper	20"	20	36lbs
AQUA20-WH	White	AquaLatch w/Std Keeper	20"	20	36lbs
AQUA20H-BK	Black	AquaLatch w/Handle/Keeper	20"	20	36lbs
AQUA20H-WH	White	AquaLatch w/Handle/Keeper	20"	20	36lbs
Adapter available for use with round posts.					

NATIONWIDE INDUSTRIES

Ordering Information:

Color

Black

White

Black

White

Qty/Case

20

20

20

20

Weight

29lbs

29lbs

20lbs

20lbs

Number

TRIDENT20-BK

TRIDENT20-WH

TRIDENT10-BK

TRIDENT10-WH

Ornamental Fence Post Caps


Modern Post Cap – Press Fit

Custom Logos Available (requires minimum run quantity)

NW230NL-SBL Mill NW230NL-26 Black NW230NL-36 Bronze NW230NL-BZ2 Lt. Bronze NW230NL-56 White > 2" Aluminum die cast

250 each per case @ 22lbs

NW240NL-SBL Mill NW240NL-26 Black NW240NL-36 Bronze NW240NL-56 White



NW291-SBL Mill

NW244-MI Mill

▶ 2.5" Zinc die cast

NW6098-BK Black

NW6098-BZ Bronze

▶ 3" Aluminum die cast

NW6084-MI Mill

NW6084-BK Black

▶ 4" Aluminum die cast

100 each per case @ 23lbs

▶ 100 each per case @ 35lbs

NW6098-WH White (Special Order)

▶ 120 each per case @ 25lbs

- ▶ 1.5" Aluminum die cast
- ▶ 2.5" Aluminum die cast
- ▶ 500 each per case @ 27lbs Colors available with special order
- > 300 each per case @ 41lbs

Traditional Post Cap – Press Fit

Zinc

NW220-MI Mill

- ▶ 2" Zinc die cast
- > 250 each per case @ 39lbs

Aluminum

NW6099-MI Mill NW6099-BK Black NW6099-BZ Bronze (Special Order) NW6099-WH White NW6098-SBL Mill

- ▶ 2" Aluminum die cast
- > 250 each per case @ 22lbs

NW6196-SBL Mill NW6196-BK Black NW6196-BZ Bronze NW6196-WH White (All Special Order)

- ▶ 2.5" Aluminum die cast
- 250 each per case @ 23lbs

STEEL Post Caps

NW6208-BK Black (Special Order)

- ▶ 1" Steel die cast
- > 250 each per case @ 36lbs

NW6209-BK Black (Special Order)

- ▶ 1.5" Steel die cast
- > 250 each per case @ 36lbs



STEEL Post Caps Continued

NW6210-BK Black (Special Order)

- ▶ 2" Steel die cast
- > 250 each per case @ 36lbs

NW6211-BK Black

- (Special Order)
- ▶ 2.5" Steel die cast
- 100 each per case @ 22lbs



NW6212-BK Black

- (Special Order)
- 3" Steel die cast
- ▶ 100 each per case @ 29lbs

NW6213-BK Black (Special Order)

- ▶ 4" Steel die cast

(requires minimum run quantity)

▶ 50 each per case @ 26lbs

The Ball Caps below are also available with hole for set screws. When Ordering: add an "H" after the number in the part number. Examples: NW6166H-MI Mill NW6191H-SBL Mill

Ball Caps – Press Fit Custom Logos Available

NW6166-MI Mill NW6166-BK Black NW6166-BZ Bronze NW6166-WH White

- > 2" Aluminum die cast ball cap
- ▶ 50 each per case @ 15lbs

NW6179-SBL Mill NW6179-BK Black NW6179-BZ Bronze NW6179-WH White (Special Order) NW6193-WH White (Special Order)

- ▶ 2.5" Aluminum die cast ball cap ▶ 4" Aluminum die cast ball cap
- ▶ 50 each per case @ 18lbs

NW242-SBL Mill

- > 2" Aluminum die cast Screw Set
- 72 each per case @ 41lbs

NW242A-MI Mill

- > 2" Aluminum die cast Press Fit
- ▶ 72 per case @ 41lbs

NW242B-SBL Mill (Special Order) NW242B-BK Black

- ▶ Fits a True 2" post
- Aluminum die cast Press Fit
- ▶ 72 per case @ 41lbs

NW6191-SBL Mill NW6191-BK Black NEW

- NW6191-BZ Bronze (Special Order) NW6191-WH White (Special Order)

NW6193-MI Mill NEW! NW6193-BK Black NW6193-BZ Bronze (Special Order)

▶ 50 each per case @ 42lbs



NW290A-SBL Mill

- > 2.5" Aluminum die cast Press Fit
- ▶ 80 each per case @ 43lbs

NW6097-SBL Mill

- 3" Aluminum die cast Press Fit
- ▶ 50 each per case @ 34lbs





> 3" Aluminum die cast - ball cap

▶ 50 each per case @ 20lbs

Ornamental Fence Finials



NW233PF, NW234PF NW235PF, NW236PF



NW212, NW213, NW245, NW246, NW249 NW250, NW251, NW252



NW233, NW234 NW235, NW236

Quad

SLIM LINE



NW6200, NW6201, NW6202 NW6203, NW6204, NW6205 NW6206, NW6207 Fleur De Lis



NW6231, NW6232

NEW!

NW6253

Mill	Finish	On All	Finials

Some Finials May Be Special Order. Please Contact Customer Service for Availablilty. ⁷ When ordering Color, Substitute the MI or SBL in the Item No. with BK (Black), BZ (Bronze), BZ2 (Bronze), or WH (White).

PRESS FIT or **OPTIMUM** WITH HOLE **ITEM NO** STYLE MATERIAL QTY/CASE WEIGHT /CASE SLIP-ON PICKET 0.D. 5/8" NW233-MI Triad γ S0 Aluminum 0.635 250 42 NW233PF-SBL Triad Ν PF Aluminum 0.600 250 42 Y NW233PFH-SBL Triad PF Aluminum 0.600 250 42 Y NW235-SBL Quad S0 Aluminum 0.635 300 45 PF NW235PF-SBL Quad Ν Aluminum 0.600 300 45 NW235PFH-SBL γ PF 45 Quad Aluminum 0.600 300 S0 NW6202-SBL Quad Ν Aluminum 0.600 300 23 Y S0 0.600 23 NW6202H-SBL Quad Aluminum 300 NW6202HA-SBL Quad Y S0 Aluminum 0.625 300 23 NW6202PFTS-SBL Ν PF 23 Quad Aluminum 0.600 300 NW6206-SBL Triad Ν S0 Aluminum 0.600 300 23 NW6206H-SBL Triad Y S0 Aluminum 0.600 300 23 NW6206PFTS-SBL Triad Ν PF Aluminum 0.600 300 23 NW212-MI Quad Ν S0 Zinc 0.600 250 42 NW213-MI Ν S0 0.600 250 42 Triad Zinc S0 27 NW6231-SBL Finial Ν 0.600 300 Aluminum NW6231H-SBL Y 0.600 27 Finial S0 Aluminum 300 NW6231PFTS-SBL Finial Ν PF Aluminum 0.600 300 27 NW6253-SBL Finial Ν PF Aluminum 0.600 300 41 3/4" NW234-MI 0.750 Triad Υ S0 Aluminum 300 51 NW234PF-SBL Triad Ν PF Aluminum 0.720 300 51 Y PF 0.720 NW234PFH-SBL Triad 300 51 Aluminum NW234PF75-SBL Triad Ν PF Aluminum 0.750 300 51 NW234PFH75-SBL Triad γ PF Aluminum 0.750 300 51



ITEM NO	STYLE	HOLE	PRESS FIT or SLIP-ON	MATERIAL	OPTIMUM PICKET O.D.	QTY/CASE	WEIGHT / CASET
		1	3/4" Contin	ued			1
NW236-SBL	Quad	Y	SO	Aluminum	0.750	300	51
NW236PF-SBL	Quad	N	PF	Aluminum	0.720	300	51
NW236PFH-SBL	Quad	Y	PF	Aluminum	0.720	300	51
NW236PF75-SBL	Quad	N	PF	Aluminum	0.750	300	51
NW236PFH75-SBL	Quad	Y	PF	Aluminum	0.750	300	51
NW6201-SBL	Quad	N	SO	Aluminum	0.720	300	26
NW6201H-SBL	Quad	Y	SO	Aluminum	0.720	300	26
NW6201PFTS-SBL	Quad	N	PF	Aluminum	0.750	300	26
NW6205-SBL	Triad	N	SO	Aluminum	0.720	300	28
NW6205H-SBL	Triad	Y	SO	Aluminum	0.720	300	28
NW6205PFTS-SBL	Triad	N	PF	Aluminum	0.750	300	28
		N		1	0.750	050	40
NW249-MI	Quad	N	SO	Zinc	0.750	250	49
NW249IT-MI	Quad Triad	N	PF PF	Zinc	0.750	250 250	49
NW250IT-MI NW250-MI	Triad	N	SO	Zinc	0.750	250	40
1100230-1011	IIIdu	IN		ZIIIC	0.750	200	40
NW6232-SBL	Finial	N	SO	Aluminum	0.750	300	26
NW6232H-SBL	Finial	Y	SO	Aluminum	0.750	300	26
NW6232PFTS-SBL	Finial	N	PF	Aluminum	0.750	300	26
			1"				
NW6200-SBL	Quad	N	SO	Aluminum	1.000	300	31
NW6200H-SBL	Quad	Y	SO	Aluminum	1.000	300	31
NW6204-SBL	Triad	N	SO	Aluminum	1.000	300	29
NW6204H-SBL	Triad	Y	SO	Aluminum	1.000	300	29
NW245-MI	Quad	N	SO	Zinc	1.000	200	41
NW245IT-MI	Quad	N	PF	Zinc	1.000	200	41
NW246-MI	Triad	N	SO	Zinc	1.000	200	41
NW246IT-MI	Triad	N	PF	Zinc	1.000	200	41
			5/8" X 1"				
NW6203-SBL	Quad	N	SO	Aluminum	.600 X 1.00	300	29
NW6203H-SBL	Quad	Y	SO	Aluminum	.600 X 1.00	300	29
NW6203PFTS-SBL	Quad	N	PF	Aluminum	.600 X 1.00	300	29
NW6207-SBL	Triad	N	SO	Aluminum	.600 X 1.00	300	26
NW6207H-SBL	Triad	Y	SO	Aluminum	.600 X 1.00	300	26
NW6207PFTS-SBL	Triad	N	PF	Aluminum	.625 X 1.00	300	26
NW251-MI	Quad	N	SO	Zinc	.600 X 1.00	200	38
NW252-MI	Triad	N	SO	Zinc	.600 X 1.00	250	38



Swivel Ball Bracket Bases 1.50 **◄** .19 1.03 2XØ.22 ⊕ .19 Ð 2.25 3.00 1.65 2.25 \oplus 2XØ.27 **Small Base** Large Base 1.63 Can rotate up to 45° 2.25 1" X 1" **Square Dual Flange Wall Mount Bracket Swivel Ball Bracket** NEW NW280-SBL Mill NW6192-SBL Mill NW280-BK Black NW6192-BK Black NW280-BZ Bronze (Special Order) NW6192-BZ Bronze (Special Order) NW280-WH White (Special Order) NW6192-WH White (Special Order) ▶ 1" x 1" ▶ 1" x 1" Small Base Aluminum die cast Aluminum die cast ▶ 500 per case @ 44lbs ▶ 100 each per case @ 18lbs - 1.03 --2.33 -1.03 N Ο 4X R.02 1" X 1 1/8" **Single Flange Wall Mount Bracket** NOTE! Bronze now comes in 2 shades! NW211-MI Mill BZ or (-36) is our standard dark bronze ▶ 1" x 1 1/8" BZ2 is a lighter bronze Rounded Top Corners Aluminum die cast Check for availability or minimum order quantity > 300 each per case @ 38lbs NW211-MI-2 NW211-BK-2 Note: Any brackets used in railing applications should be tested within ▶ 1" x 1 1/8" the railing system to any applicable codes. Squared in all Corners Aluminum die cast > 300 each per case @ 38lbs



All Painted Swivel Ball & Adjustable Brackets are Assembled

1" X 1 1/2"

Single Flange Wall Mount Bracket

NW217-SBL Mill

NW217-26 Black (Special Order) NW217-36 Bronze (Special Order) NW217-56 White (Special Order)

- ▶ 1" x 1 1/2"
- Aluminum die cast
- > 240 each per case @ 44lbs

Rectangular Single Flange Wall Mount Bracket

NW6167-MI Mill

Aluminum die cast
500 per case @ 38lbs

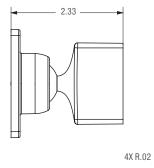
Aluminum die cast

- ▶ 1" x 1 1/2"
- . .

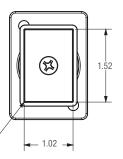
Swivel Ball Bracket

NW6239-SBL Mill NW6239-BK Black (Special Order) NW6239-BZ Bronze (Special Order) NW6239-WH White (Special Order)

- ▶ 1" x 1 1/2" Small Base
- Aluminum die cast
- 100 per case @ 21lbs
 All Special Order



Turn and angle in any direction



Adjustable Dual Flange Wall Mount Bracket

NW6075V-BK Black NW6075V-BZ Bronze NW6075V-WH White NW6075V-SBL Mill (Special Order) > 1 1/8" x 1 1/8"

Adjustable for angle or rake rails

▶ 100 each per case @ 29lbs



1 1/8" X 1 1/8"

Adjustable Dual Flange Wall Mount Bracket

NW6075-SBL Mill NW6075-BK Black NW6075-BZ Bronze NW6075-WH White

- ▶ 1 1/8" x 1 1/8"
- Aluminum die cast
- Adjustable for angle or rake rails
- 100 each per case @ 20lbs



Cup swivels in bracket to desired angle

1 1/4" X 1 1/4"







NATIONWIDE INDUSTRIES

1.52

0

1 5/8" X 1 5/8"

Square Dual Flange Wall Mount Bracket

- NW243-SBL Mill
- ▶ 1 5/8" x 1 5/8"
- Aluminum die cast
- > 240 each per case @ 47lbs



0

Adjustable Dual Flange Wall Mount Bracket

NW279-SBL Mill Cup NW279BP-SBL Mill Base Plate

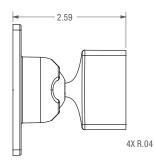
- ▶ 1 5/8" x 1 5/8"
- Aluminum die cast
- > Adjustable for angle or rake rails
- 100 each per case @ 29lbs

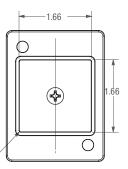
The 1 5/8" X 1 5/8" Wall Mount Bracket needs both the Cup and Base Plate and must be ordered together!

Swivel Ball Bracket

NW6217-SBL Mill (Special Order) NW6217-BK Black (Special Order) NW6217-BZ Bronze (Special Order) NW6217-WH White (Special Order)

- ▶ 1 5/8" x 1 5/8" large base
- Aluminum die cast
- ▶ 100 each per case @ 22lbs





NEW!

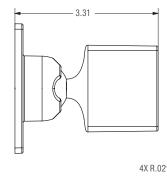
NEW!

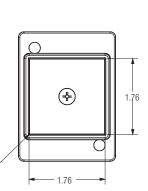
1 3/4" X 1 3/4"

Swivel Ball Bracket

NW6235-SBL Mill NW6235-BK Black (Special Order) NW6235-BZ Bronze (Special Order) NW6235-WH White (Special Order)

- ▶ 1 3/4" x 1 3/4" large base
- Aluminum die cast
- ▶ 100 each per case @43lbs





All Painted Swivel Ball & Adjustable Brackets are Assembled



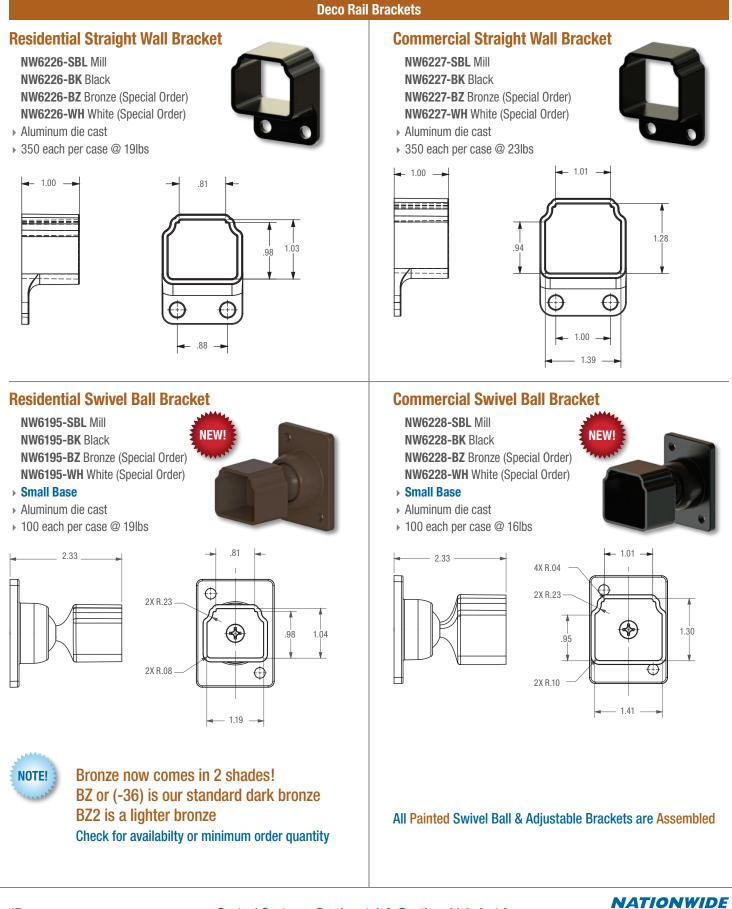
16

Straight Wall Mount Bracket

NW6247-SBL Mill NW6247-BK Black (Special Order) NW6247-BZ Bronze (Special Order) NW6247-WH White (Special Order)

- ▶ 1 3/4" x 1 3/4"
- Aluminum die cast
- ▶ 150 each per case @ 34lbs





INDUSTRIES

Ornamental Wall Mount Brackets and End Caps



Rectangular Single Flange Rail Mount Bracket

NW6241-SBL Mill

NW6233-SBL Mill

Aluminum die cast

- Accomodates a 1" x 2" rail
- Aluminum die cast
- Top/bottom mounting holes
- > 200 each per case @ 24lbs



1" X 1 5/8"

Round Single Flange Wall Mount Bracket

NW6238-SBL Mill

- ▶ 1" x 1 5/8"
- Alumiinum die cast



Patio Railing Brackets

'V' Flange Wall Mount Bracket

NW272-76 Mill NW272-36 Bronze NW272-56 White

- Accepts both bottom channel & snap plate
- ▶ 1" x 1 13/16" opening
- Aluminum die cast
- > 280 each per case @ 42lbs

Rectangular Dual Flange Wall Mount Bracket

NW268-36 Bronze NW268-56 White NW268-76 Mill



- Accommodates a 1" X 1 7/8 "rail
- Aluminum die cast
- Accepts both bottom channel and snap plate
- > 210 each per case @ 50lbs

Patio Railing Brackets

Mushroom Single Flange Mount Bracket

- NW270-36 Bronze NW270-56 White
- NW270-76 Mill
- Accommodates a 1 5/8" x 2 5/8" rail
- Aluminum die cast
- ▶ 160 each per case @ 47lbs

Mushroom Railing End Cap

NW269-36 Bronze NW269-56 White NW269-76 Mill

- Accommodates a 2 1/4" x 1 5/8" rail
- Aluminum die cast
- > 300 each per case @ 47lbs

Round Top Cap

NW271-26 Black NW271-36 Bronze NW271-56 White NW271-76 Mill

- Accommodates a 1 5/8" x 2" rail
- Aluminum die cast
- > 210 each per case @ 43lbs

Round Top Railing End Cap

NW267-36 Bronze NW267-56 White NW267-76 Mill

- Accommodates a 1 3/4" x 1 1/4" rail
- Aluminum die cast
- > 300 each per case @ 40lbs

Floor Mount

Aluminum Die Cast

NW273-76 Mill NW273-36 Bronze NW273-56 White

- Accommodates a 1 7/8" x 1 1/2" post
- ▶ Profile height: 1 3/4"
- Flange: 4 3/8" x 4 3/8"
- ▶ 45 each per case @ 41lbs















Ornamental Floor Mounts and Cover Plates

Floor Mounts

All Floor Mount Brackets are Aluminum Die Cast

NW302-MI Mill NW302H-MI Mill with hole for set screw NW302-26 Black NW302-36 Bronze NW302-56 White Accomodates a 2" x 2" post



- ▶ Profile height: 1 3/4" Flange: 4 3/8" x 4 3/8"
- ▶ 50 each per case @ 44lbs

NW6187H-MI Mill with hole for set screw NW6187H-BK Black with hole for set screw NW6187H-BZ Bronze with hole for set screw (Special Order) NW6187H-WH White with hole for set screw (Special Order)

- Accomodates a 2 1/2" x 2 1/2" post
- ▶ Profile height: 1 3/4"
- > Flange: 4 3/8" x 4 3/8"
- ▶ 40 each per case @ 44lbs



NW6173H-MI Mill with hole for set screw NW6173H-BK Black with hole for set screw

NW6173H-BZ Bronze with hole for set screw (Special Order) NW6173H-WH White with hole for set screw (Special Order)

Accomodates a 3" x 3" post

- ▶ Profile height: 1 3/4"
- Flange: 4 3/8" x 4 3/8"
- > 20 each per case @ 38lbs

Premium Floor Mount Brackets

NW6248-SBL Mill

NW6248-BK Black (Special Order) NW6248-BZ Bronze (Special Order) NW6248-WH White (Special Order)

- Accommodates 2" posts
- Aluminum die cast
- OD: 5", Overall Height: 1.25", Inside Height: 1.72"
- ▶ 45 each per case @ 60lbs

NW6249-SBL Mill

NW6249-BK Black (Special Order) NW6249-BZ Bronze (Special Order) NW6249-WH White (Special Order)

- Accommodates 2 1/2" posts
- Aluminum die cast
- > OD: 5", Overall Height: 1.25", Inside Height: 1.72"
- ▶ 45 each per case @ 58lbs

NW6248/49PLUGBK Black

- Bolt Hole Cover for Premium Floor Mounts
- Each Order amount needed

One Piece Cover Plate

NW6197-SBL Mill NW6197-BK Black NW6197-BZ Bronze (Special Order) NW6197-WH White (Special Order)

- Accomodates a 2" x 2" post
- Profile height: 1 3/4"
- ▶ OD: 4 3/8" x 4 3/8"
- ▶ Fits Over NW302
- ▶ 50 each per case @ 44lbs

NW6198-SBL Mill NW6198-BK Black NW6198-BZ Bronze (Special Order) NW6198-WH White (Special Order)

- Accomodates a 2 1/2" x 2 1/2" post → Accomodates a 3" x 3" post
- ▶ Profile height: 1 3/4"
- ▶ OD: 4 3/8" x 4 3/8"
- Fits Over NW6187
- ▶ 50 each per case @ 29lbs

Two Piece Cover Plate

- NW6243-SBL Mill NW6243-BK Black NW6243-BZ Bronze (Special Order) NW6243-WH White (Special Order)
- Accomodates a 2" x 2" post
- ▶ Profile height: 1 3/4"
- Flange: 4 3/8" x 4 3/8"
- ▶ 50 each per case @ 24lbs

Two Piece "Core" Cover Plate **Hides Concrete Residue**

NW6257-SBL Mill NW6257-BK Black NW6257-BZ Bronze (Special Order) NW6257-WH White (Special Order)

- Accomodates a 2" x 2" post
- ▶ Profile height: 1 3/4"
- OD: 4 3/8" x 4 3/8"
- ▶ 100 each per case @ 22lbs



NW6190-MI Mill NW6190-BK Black NW6190-BZ Bronze (Special Order) NW6190-WH White (Special Order)

- ▶ Profile height: 1 3/4"
- ▶ OD: 4 3/8" x 4 3/8"
- Fits Over NW6173
- ▶ 50 each per case @ 32lbs





NEW





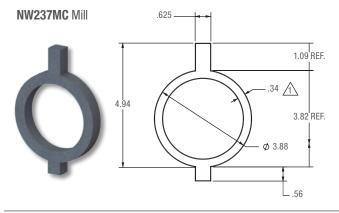
O Rings and Keyless Locks

Aluminum Decorative Single '0' Ring

NW237A-MI Mill

- ▶ Used with 3/4" picket system
- ▶ 4" Outer Diameter
- 3 1/4" Inner Diameter
- ▶ 120 each per case @ 40lbs

Aluminum Decorative Single 'O' Ring Use with 5/8" Picket System (Special Order)



Aluminum Decorative Double '0' Ring

- NW237DBL-MI Mill NW237DBL-26 Black NW237DBL-36 Bronze
- Used with 3/4" picket system
- Spacing between two rings is .770"
- 3 7/16" Outer Diameter
- > 2 7/8" Inner Diameter
- ▶ 50 each per case @ 24lbs

Aluminum Decorative Scroll

NW241-SBL Mill (Special Order)

- ▶ Used with 5/8" picket system
- ▶ Fits .600 Profile
- ▶ 3 5/8"(H) x 3 3/4"(W) x 5/8"(D)
- ▶ 160 each per case @ 42lbs

NW241J-SBL Mill

▶ Fits .625 Profile



Keyless Locks

- Mechanical Combination Locks -No electronics
- Passage function may be set for exiting without code
- Easy code change with any amount of numbers
- Dead locking spring latch
- Marine grade interior
- Slip clutch design No damage to lock if handle is pushed down too hard
- ▶ Locks fit gate frames 1-3/8" to 2-3/8"
- Locks never need lubrication



Lockboxes for NW-2835

LOCKBOX2-AL Aluminum

LOCKBOX2 Steel

Two Sided Keypad

NW-2835DC-BK Black NW-2835DC-SC Satin Chrome NW-2835DC-MG Marine Grade

1 Side Keypad & 1 Side Blank NW-2835-BK Black NW-2835-SC Satin Chrome





Two Sided Heavy Duty

- Order in Left or Right
- Satin Chrome or Marine Grade
 NW-1150DCL-SC Left
 NW-1150DCR-SC Right
 NW-1150DCL-MG Left
 NW-1150DCR-MG Right

Lockboxes for NW-1150 LOCKBOX3 Steel LOCKBOX3-AL Aluminum



One Sided NW-285-P-SC Satin Chrome

For use with NW-PB1100-SC Panic Bar





Lock Boxes, Gate Handles and Bumpers, Drop Rods

Mortise Lockset Box

NW214-MI Mill

- Box is 3 3/8"(H) x 4 7/16"(W) x 2"(D)
- Welded into gate profile to accommodate traditional mortise lockset
- ▹ 50 each per case @ 29lbs

Nylon Gate Bumper

NW6186-SD-BK Black NW6186-SD-WH White

- Made with durable glass-filled nylon with UV inhibitors
- Flanges are each 2"(W) x 1.75"(D) for durable attachment
- > Overall height is 4.5"
- Stainless steel screws included
- ▶ 50 each per case @ 22lbs
- Also available in quantities of 10

Nylon Gate Handle

NW314S-BK Black

NW314S-WH White

- Made with durable glass-filled nylon with UV inhibitors
- Flanges are each 1.5"(W) x 1.25"(D) for durable attachment
- ▶ Overall height is 5" and handle is .75" deep
- Very comfortable and easy to grasp
- Stainless steel screws included
- ▶ 50 each per case @ 8 lbs

Stainless Steel Gate Handle

NW6184-BK Black

NW6184-WH White

- 2-Sided Attachment
- Modern Design
- Stainless steel screws included
- ▶ 50 each per case @ 35 lbs

Stainless Steel Gate Bumper

NEW!

NW6237-BK

- Slim line Design
- 2-Sided Attachment
- Stainless Steel Screws included
- 50 each per case @ 7lbs









Heavy Duty Stainless Steel Drop Rod

- 24" NW38305-24SS Mill NW38305-24SSB Black NW38305-24SSW White 20 each per case @ 39lbs
- 36" NW38305-36SSB Black NW38305-36SSW White (Special Order) 10 each per case @ 23lbs
- 48" NW38305-48SSB Black NW38305-48SSW White (Special Order) 10 each per case @ 40lbs
- ▶ 5/8" diameter
- Screws included
- Dual guides
- Pad-lockable
- Retention-ears for theft prevention

Stainless Steel Key Locking Drop Rods

- 18" NW38305KL-18SSB Black NW38305KL-18SSW White 10 each per case @ 21lbs
- 24" NW38305KL-24SSB Black NW38305KL-24SSW White 10 each per case @ 23lbs
- 36" NW38305KL-36SSB Black NW38305KL-36SSW White 10 each per case @ 36lbs
- 48" NW38305KL-48SSB Black NW38305KL-48SSW White 10 each per case @ 45lbs
- Add the appeal of a key lock to your drop rod
- Anti-theft protection
- The handle & brackets are made of low-maintenance, glass filled nylon
- > The rods are 300 series stainless steel
- > Available with Black or White brackets
- > 2-sided bracket attachment
- Stainless steel screws included

All Lockable Drop Rods Can Be Keyed Alike



Comfortable, easy to use handle







Gate Wheels, Hydraulic Gate Closers and Cantilever Trolleys

Aluminum Drop Rods

NW38305A1-24BK

- (colors are special order)
- Fits gates frames 1" or larger
- ▶ 24" height
- Rust resistant and cost effective
- Light to handle, easy to install
- > 20 each per case @ 23 lbs



Gate Wheels

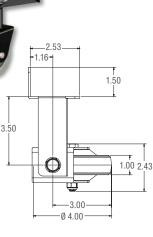
GW1-SS-BK Black GW1-SS-WH White



- Stainless steel bracket and spring
 Composite wheel designed for rougher uneven surfaces and large temperature ranges
- Swivel design for ease of use
- 2-sided attachment for added strength
- Easily reversible for use on left or right-handed gates
- Nationwide's V-notch[™] styling
- May be used on any square profile
- Powder-coated finish
- Stainless steel screws included
- 10 each per case @ 38 lbs

GW2-BK Black

- > Zinc plated steel with powder-coated finish
- Composite wheel designed for rougher uneven surfaces and large temperature ranges
- Swivel design for ease of use
- Easily reversible for use on left or right-handed gates
- Attaches easily, 2" wide bracket
- Nationwide's V-notch[™] styling
- May be used on any flat surface
- Lag screws included
- > 10 each per case @ 38 lbs



Hydraulic Gate Closers



GC2-BK Black GC2-WH White

- Works with gates up to 125 lbs
- ▶ Works with gates widths up to 54"
- > Adjustable closing speed and adjustable latching speed
- > 90° hold open feature
- Maximum opening of 90°
- Powder coated steel
- > 12 each per case @ 30 lbs

GC1-BK Black

- ▶ Works with gates up to 150 lbs
- Works with gates widths up to 54"
- Adjustable closing speed
- 90° hold open feature
- Powder coated steel
- ▶ 8 each per case @ 43 lbs

Trolley for Cantilever Gates

- NW-TROLLEY4W NW-TROLLEY8W
- + 4W: 6 each per case @ 29lbs
- ▶ 8W: 4 each per case @ 33lbs

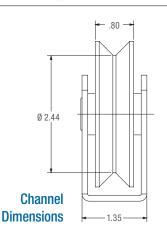


3" Wheel

ROLL3B

- ▶ "V" Groove
- Zinc plated steel
- Attached bracket included
- > 25 each per case @ 44lbs










Other Colors Available

Ask about our other Fence Hardware Catalogs



CornerStone[®]

The Million Cycle Self-Closing Nylon Hinges Keystone Advantage[®] Heavy Duty Key-Lockable Latches

Keystone® X eXternal Mount Key-Lockable Latches

OrnaMAG[™] Manta™ Magnetic Magnetic Metal Latches Nylon Latches

AquaLatch[®] Magnetic Pool Safety Latches

Trident[™] Magnetic Gate Safety Latches

V-Notch[™] Hinges and Latches









Phone: (813) 988-2628 • Fax (866) 988-3465 www.nationwideindustries.com • info@nationwideindustries.com

© 2014 Nationwide Industries, Inc. All Rights Reserved.

OFH 02/14